

ASSEMBLY INSTRUCTION

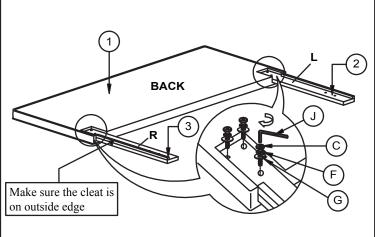
DESCRIPTION: Devlin Queen UPH Bed

ITEM: UB-BR-DVLQEN-DEN-C

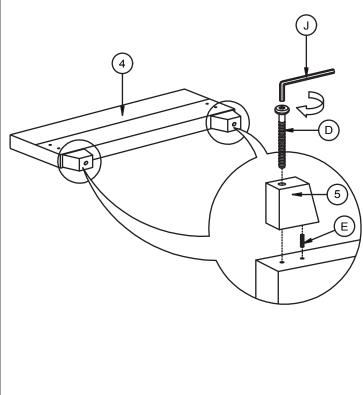
Thank you for purchasing this quality product. Be sure to check all packing material carefully for small parts which may have come loose inside the carton during shipment. Identify and count all parts and compare with the parts list below. Please keep all hardware out of reach of small children.

1 CUSHION	2	3	4 CUSHION	5 FOOTBOARD	6 SIDE RAIL-	7 SIDE RAIL-	8 SIDE RAIL
HEADBOARD 1 PC	KD LEG- LEFT 1 PC	KD LEG- RIGHT 1 PC	FOOTBOARD 1 PC	LEGS 2 PCS	LEFT 2 PCS	RIGHT 2 PCS	SUPPORT LEG 2 PCS
9	10		A JCBB BOLT	B SCBOLT	C S JCBC BOLT	D SCBC BOLT	E
SLATS 4 PCS	SUPPORT LEGS 4 PCS		M8 x 20mm 8 PCS	M6 x 25mm 8 PCS	M6 x 35mm 10 PCS	M6 x 70mm 2 PCS	WOOD DOWEL 2 PCS
F	G O	H		J			
SPRING WASHER 14 PCS	FLAT WASHER 14 PCS	SCREW M4 x 32mm 8 PCS	ALLEN KEY M5 1 PC	ALLEN KEY M4 1 PC			

STEP 1



STEP 2



ASSEMBLY TIPS:

- 1.Remove hardware from box and sort by size.
- 2.Please check to see that all hardware and parts are present prior start of assembly.
- 3.Please follow attached instructions in the same sequence as numbered to assure fast and easy assembly.

⚠ WARNING!

- 1.Don't attempt to repair or modify parts that are broken or defective. Please contact the store immediately.
- 2. This product is for home use only and not intended for commercial establishments

PAGE: 1 OF 2 MADE IN MALAYSIA

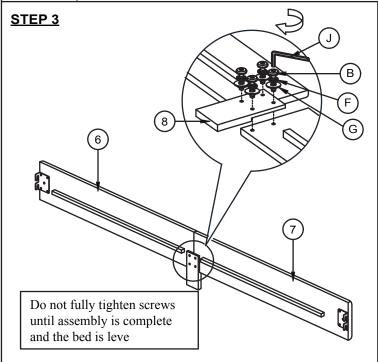


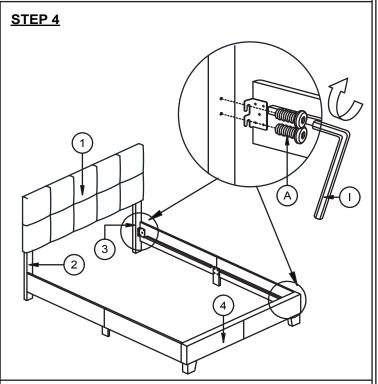
ASSEMBLY INSTRUCTION

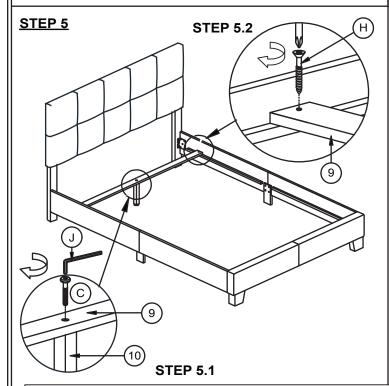
DESCRIPTION: Devlin Queen UPH Bed

ITEM: UB-BR-DVLQEN-DEN-C

Thank you for purchasing this quality product. Be sure to check all packing material carefully for small parts which may have come loose inside the carton during shipment. Identify and count all parts and compare with the parts list below. Please keep all hardware out of reach of small children.









ASSEMBLY TIPS:

- 1.Remove hardware from box and sort by size.
- 2. Please check to see that all hardware and parts are present prior start of assembly.
- 3.Please follow attached instructions in the same sequence as numbered to assure fast and easy assembly.

⚠ WARNING!

- 1.Don't attempt to repair or modify parts that are broken or defective. Please contact the store immediately.
- 2. This product is for home use only and not intended for commercial establishments

PAGE: 2 OF 2 MADE IN MALAYSIA